

January 2009

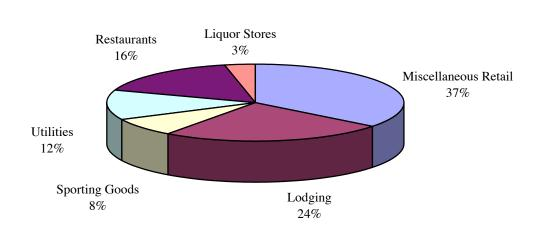
Sales, Use, and Accommodation Tax Report

The City of Steamboat Springs Sales, Use, and Accommodation Tax Report examines tax collections for the month of January 2009.

Sales Tax

January 2009 sales tax collections decreased 13.51% from sales tax collections for the month of January 2008. General Fund sales tax collections decreased 8.17% and Steamboat Springs Redevelopment Authority sales tax collections decreased 91.67% for the month of January 2009 compared to January 2008.

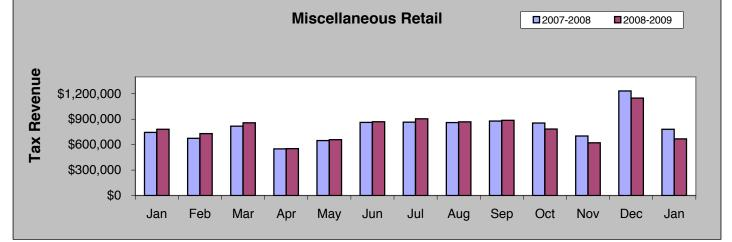
TOTAL	TOTAL		General Fund	General Fund		SSRA	SSRA	
Sales Tax	Sales Tax	%	Sales Tax	Sales Tax	%	Sales Tax	Sales Tax	%
Jan-09	Jan-08	Inc/Dec	Jan-09	Jan-08	Inc/Dec	Jan-09	Jan-08	Inc/Dec
\$1,873,735	\$2,166,318	-13.51%	\$1,862,194	\$2,027,780	-8.17%	\$11,541	\$138,538	-91.67%

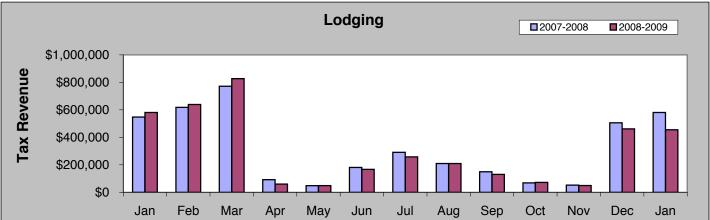


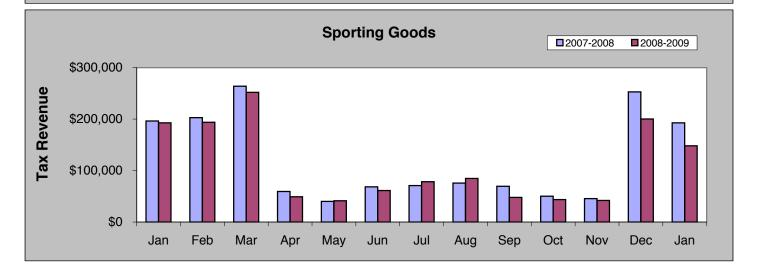
January 2009 Sales Categories

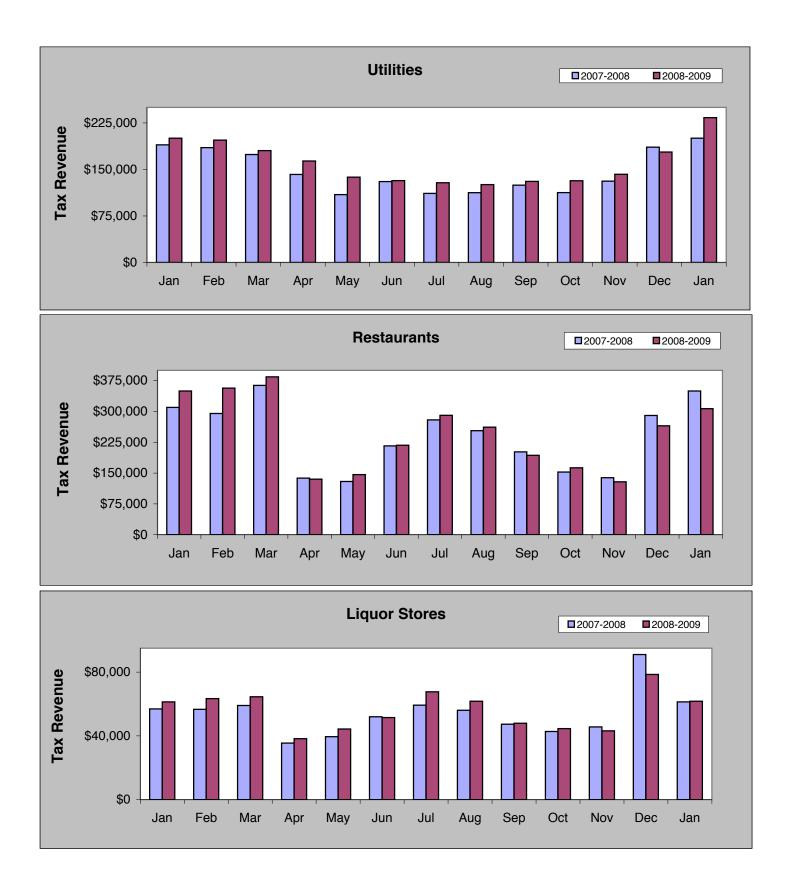
JANUARY COMPARISON BY CATEGORY

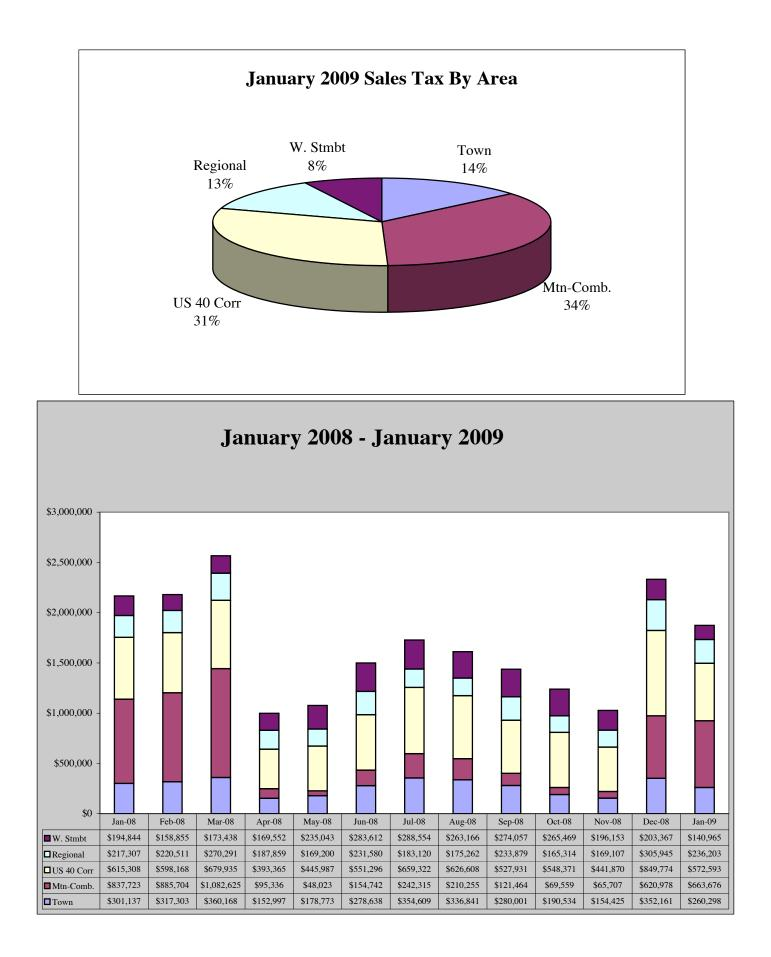
2008	2009	%		
\$781,541	\$668,272	-14.49%		
\$580,782	\$455,372	-21.59%		
\$192,669	\$148,187	-23.09%		
\$200,361	\$233,506	16.54%		
\$349,661	\$306,674	-12.29%		
\$61,304	\$61,724	0.69%		
	\$781,541 \$580,782 \$192,669 \$200,361 \$349,661	\$781,541 \$668,272 \$580,782 \$455,372 \$192,669 \$148,187 \$200,361 \$233,506 \$349,661 \$306,674		





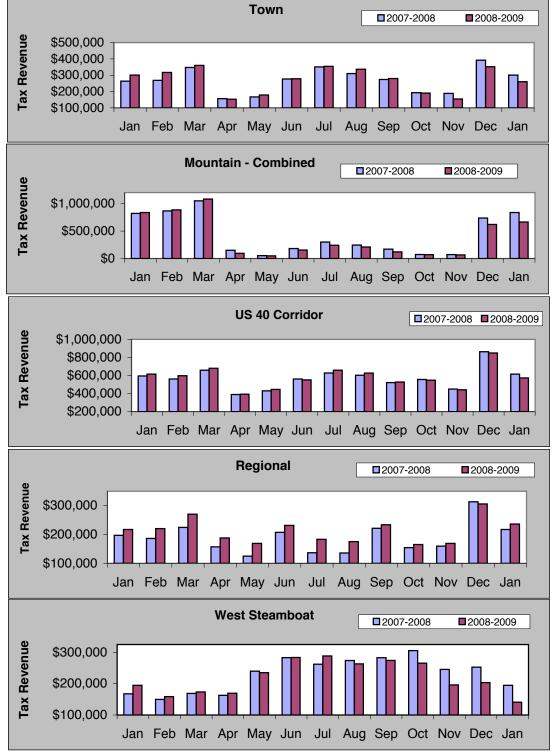






Area	2008	2009	%
Town	\$301,137	\$260,298	-13.56%
Mountain - Combined	\$837,723	\$663,676	-20.78%
US 40 Corridor	\$615,308	\$572,593	-6.94%
Regional	\$217,307	\$236,203	8.70%
West Steamboat	\$194,844	\$140,965	-27.65%

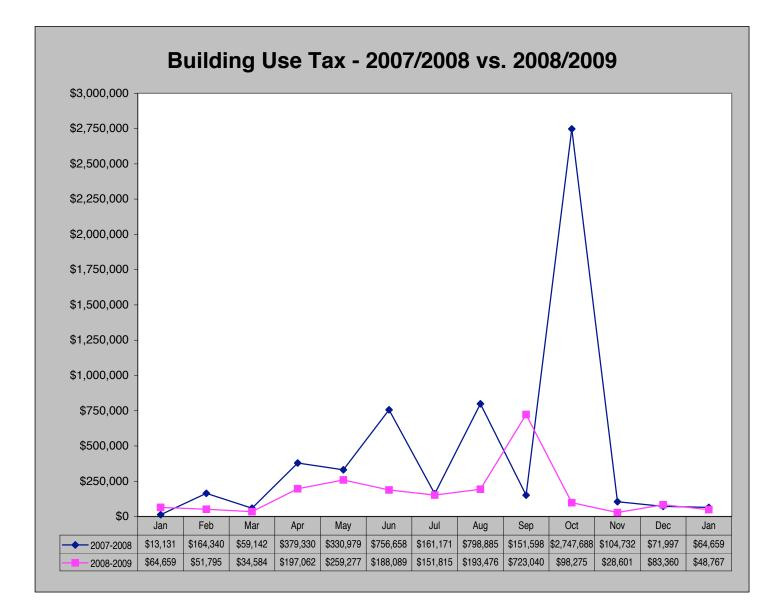
JANUARY COMPARISON BY AREA



Building Use Tax

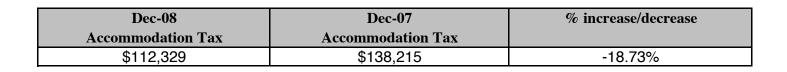
January 2009 Building Use Tax collections decreased 24.58% from January 2008.

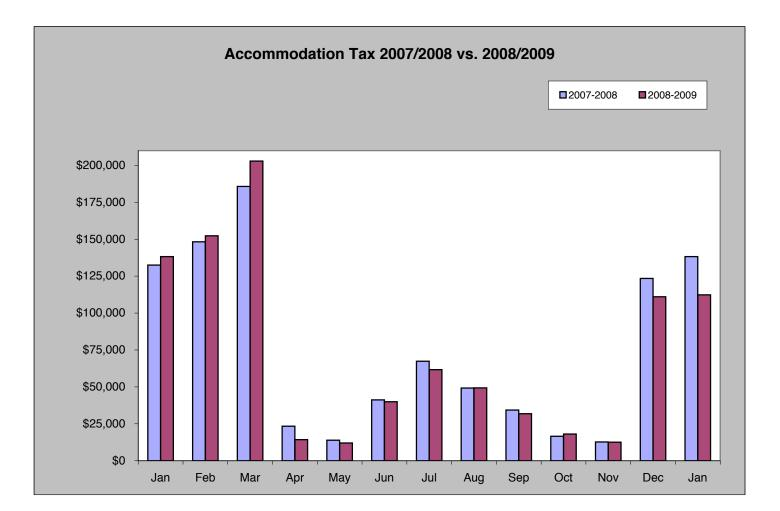
Jan-09	Jan-08	% increase/decrease
Building Use Tax	Building Use Tax	
\$48,767	\$64,659	-24.58%



Accommodation Tax

January 2009 accommodation tax decreased 18.73% from January 2008.





Historical Sales Tax Data Sales Tax Totals - 1999 to 2009

