

March 2010 Taxes, Remitted in April 2010 Sales, Use, and Accommodation Tax Report

This City of Steamboat Springs Sales, Use, and Accommodation Tax Report examines tax collections for the month of March 2010, which were remitted to the City in April 2010.

Sales Tax

March 2010 sales tax collections decreased 5.99% from sales tax collections for the month of March 2009. Year-to-date total sales tax collections are 5.50% lower than those of 2009 year-to-date.

Sales Tax	Sales Tax	% increase/decrease over
March 2010	March 2009	last year
\$1,901,035	\$2,022,088	-5.99%

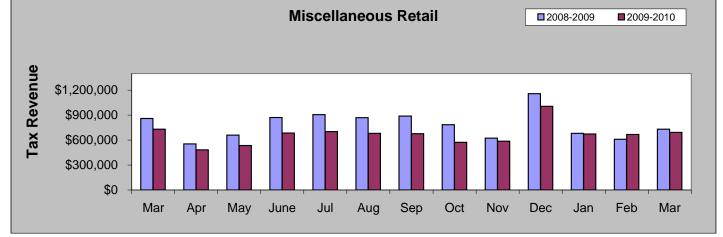
Sales Tax	Sales Tax	% increase/decrease over
Year-to-date	2009 YTD	last year
\$5,378,966	\$5,692,289	-5.50%

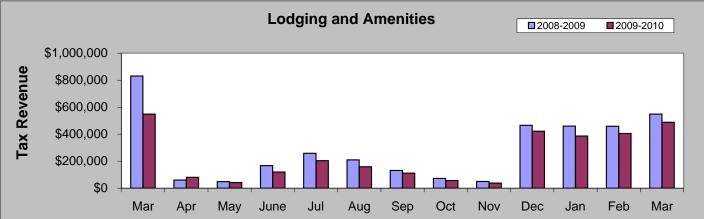
March 2010 Sales Categories

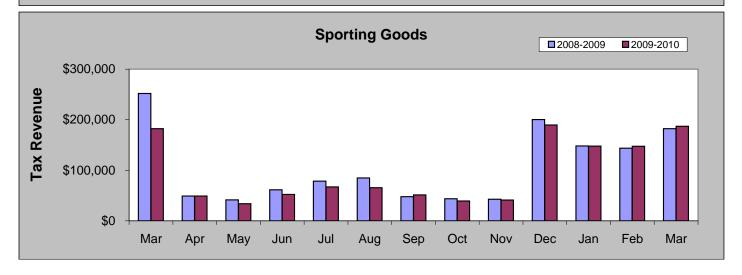


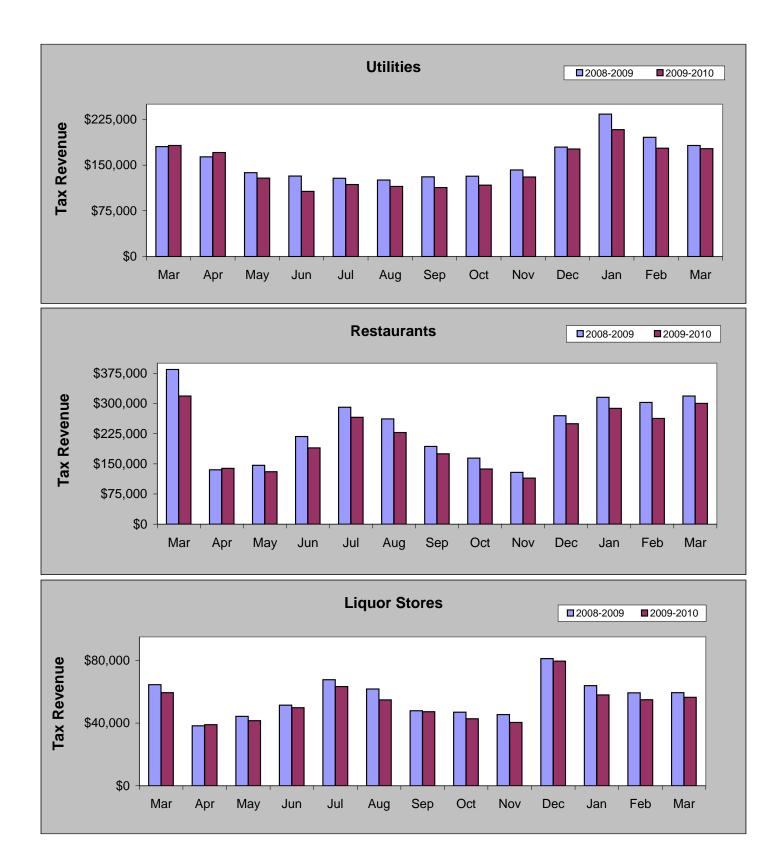
MARCH COMPARISON BY CATEGORY

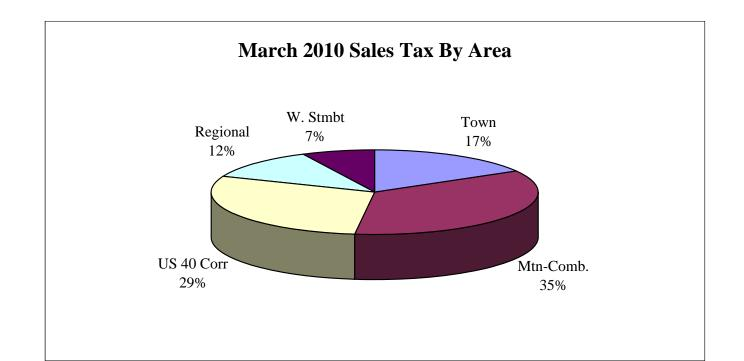
	2009	2010	%
Miscellaneous Retail	\$731,449	\$691,804	-5.42%
Lodging and Amenities	\$548,067	\$488,667	-10.84%
Sporting Goods	\$182,149	\$187,033	2.68%
Utilities	\$182,337	\$177,006	-2.92%
Restaurants	\$318,687	\$300,061	-5.84%
Liquor Stores	\$59,399	\$56,465	-4.94%



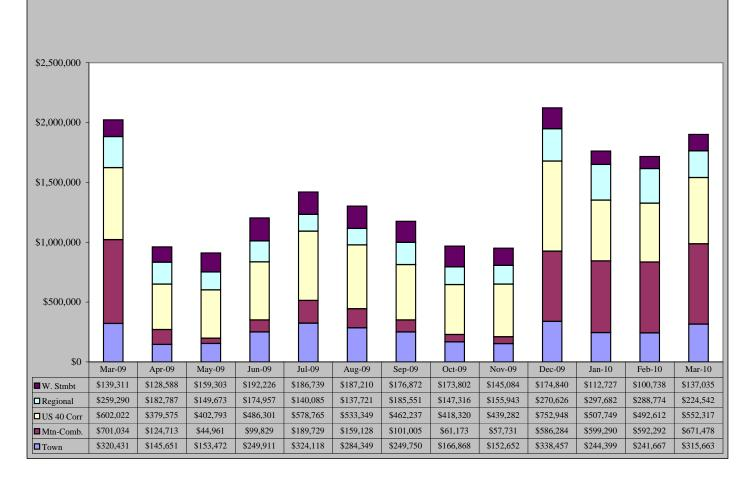


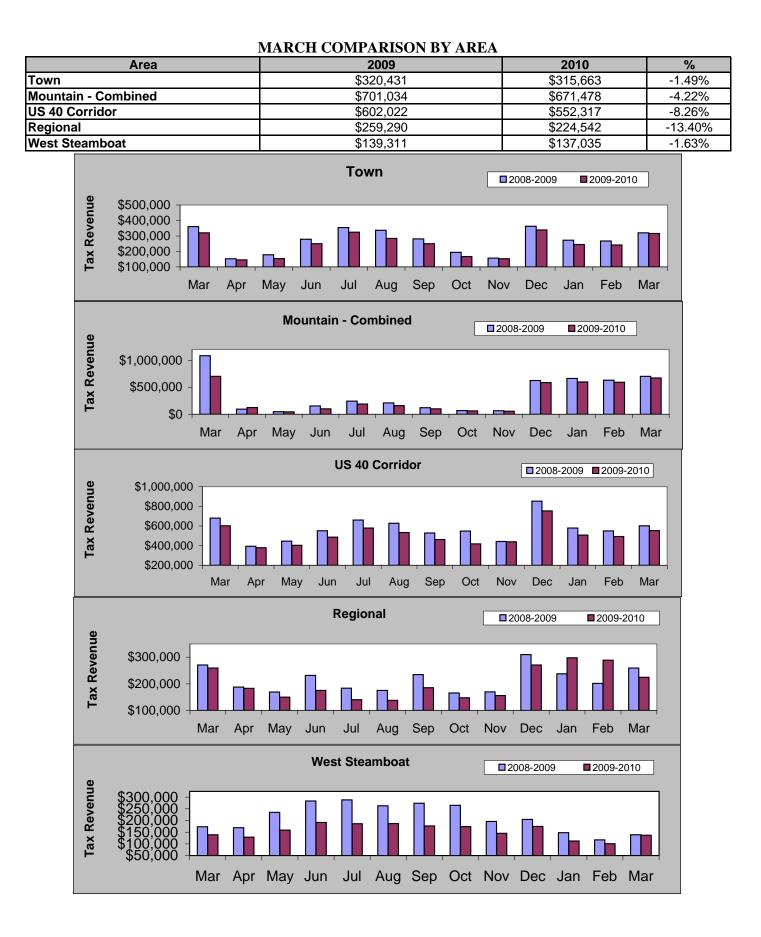






March 2009 - March 2010



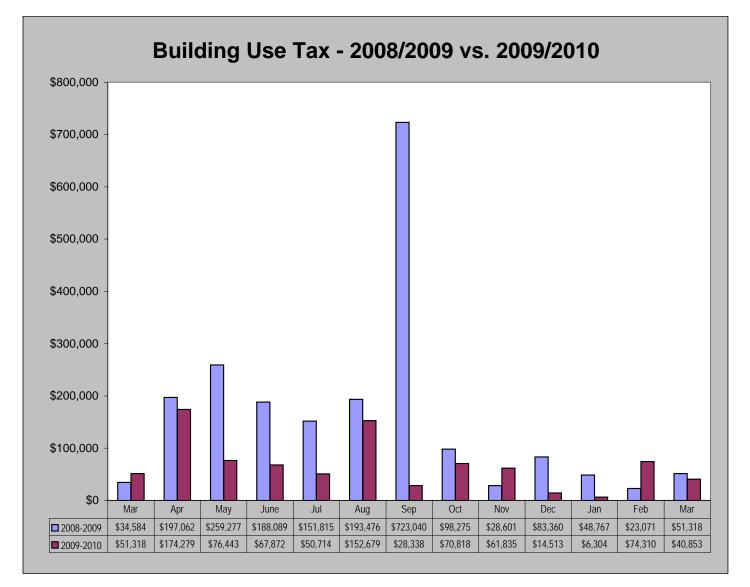


Building Use Tax

March 2010 Building Use Tax collections increased 20.39% from March 2009. Year-to-date building use tax collections decreased 1.37%.

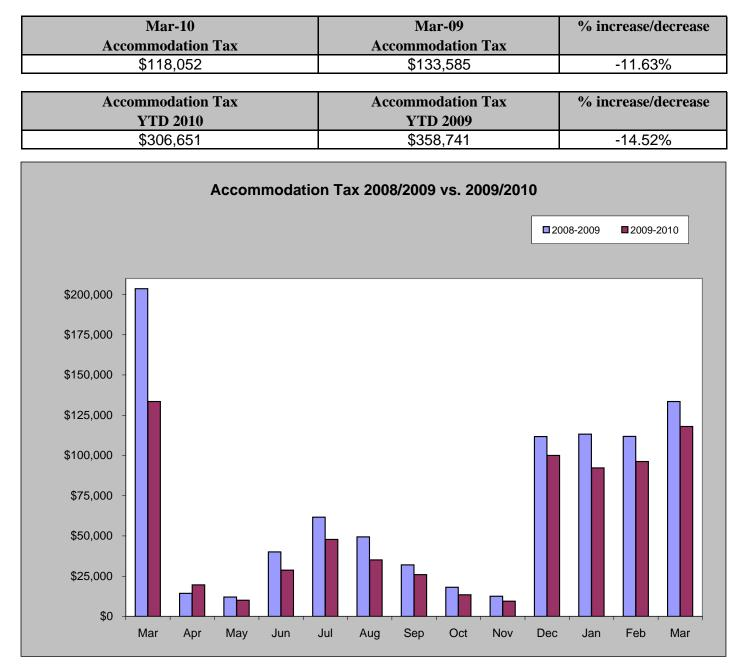
Mar-10	Mar-09	% increase/decrease
Building Use Tax	Building Use Tax	
\$40,853	\$51,318	-20.39%

Building Use Tax YTD 2010	Building Use Tax YTD 2009	% increase/decrease
\$121,467	\$123,156	-1.37%



Accommodation Tax

March 2010 accommodation tax decreased 11.63% from March 2009. Year-to-date accommodation tax decreased 14.52%.



Historical Sales Tax Data Sales Tax Totals - 2000 to 2010

