

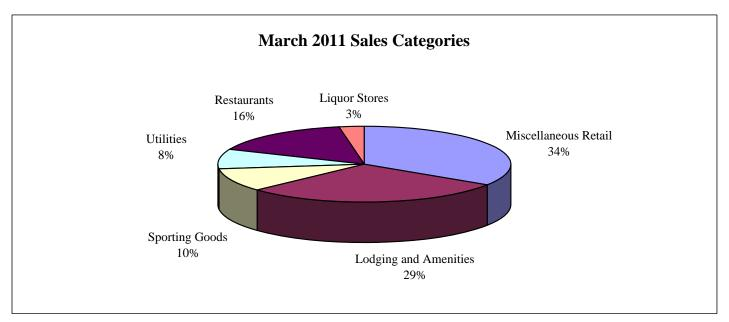
March 2011 Taxes, Remitted in April 2011 Sales, Use, and Accommodation Tax Report

This City of Steamboat Springs Sales, Use, and Accommodation Tax Report examines tax collections for the month of March 2011, which were remitted to the City in April 2011.

Sales Tax

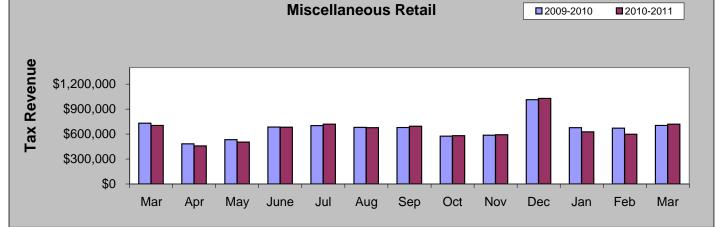
March 2011 sales tax collections increased by 8.55% from sales tax collections for the month of March 2010. Year-to-date total sales tax collections are 2.4% higher than those of 2010 year-to-date.

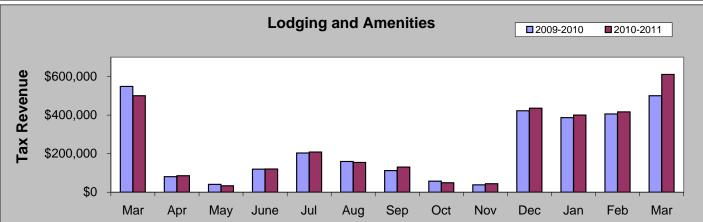
Sales Tax	Sales Tax	% increase/decrease over
March 2011	March 2010	last year
\$2,108,380	\$1,942,308	8.55%
Sales Tax	Sales Tax	% increase/decrease over
2011 YTD	2010 YTD	Year to Date
\$5,573,267	\$5,442,403	2.40%

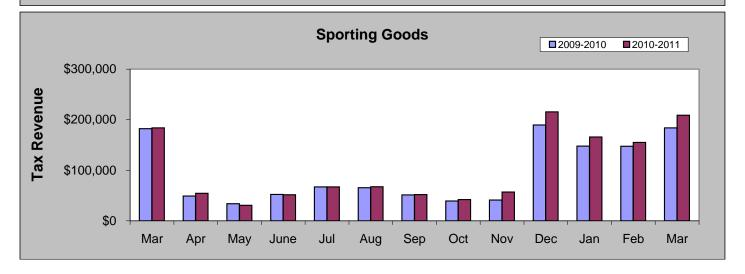


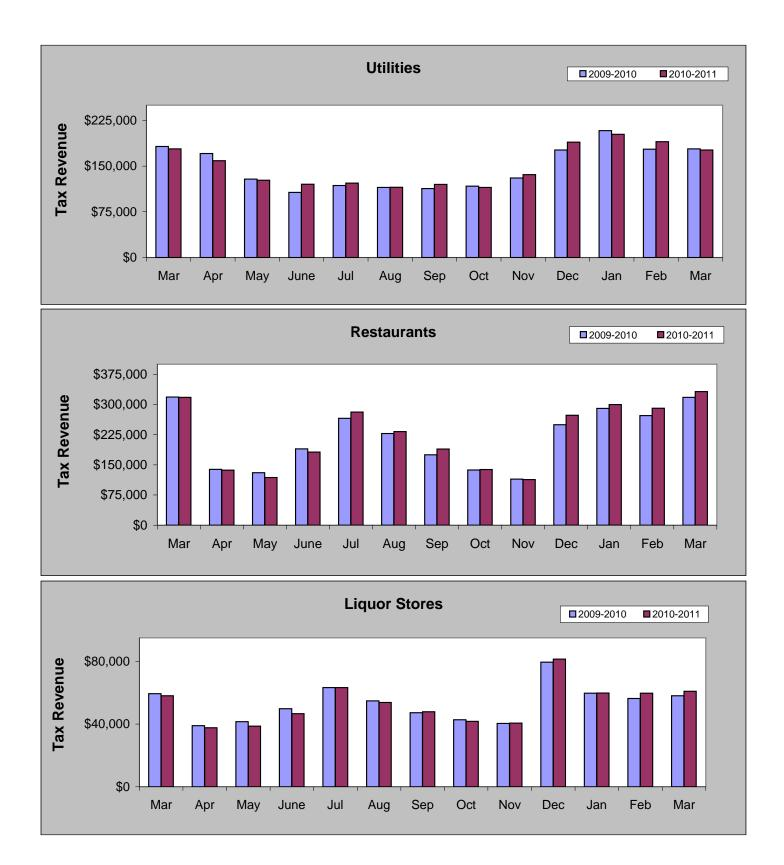
MARCH COMPARISON BY CATEGORY

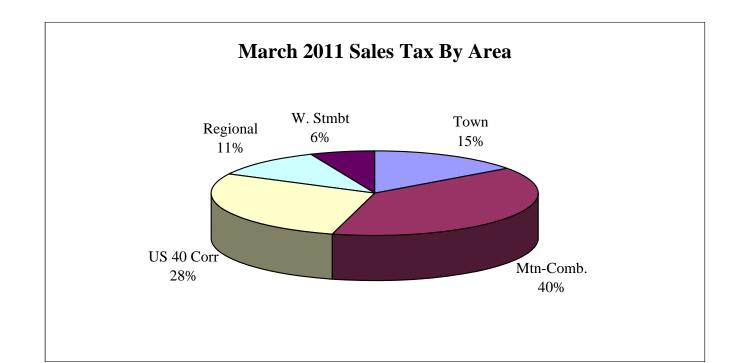
	2010	2011	%
Miscellaneous Retail	\$704,346	\$719,837	2.20%
Lodging and Amenities	\$499,879	\$610,079	22.05%
Sporting Goods	\$183,928	\$208,906	13.58%
Utilities	\$178,283	\$176,528	-0.98%
Restaurants	\$317,770	\$332,106	4.51%
Liquor Stores	\$58,102	\$60,924	4.86%



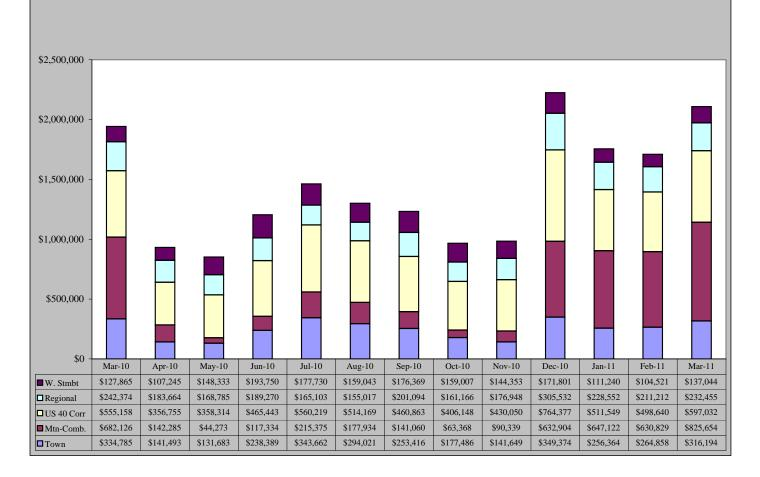


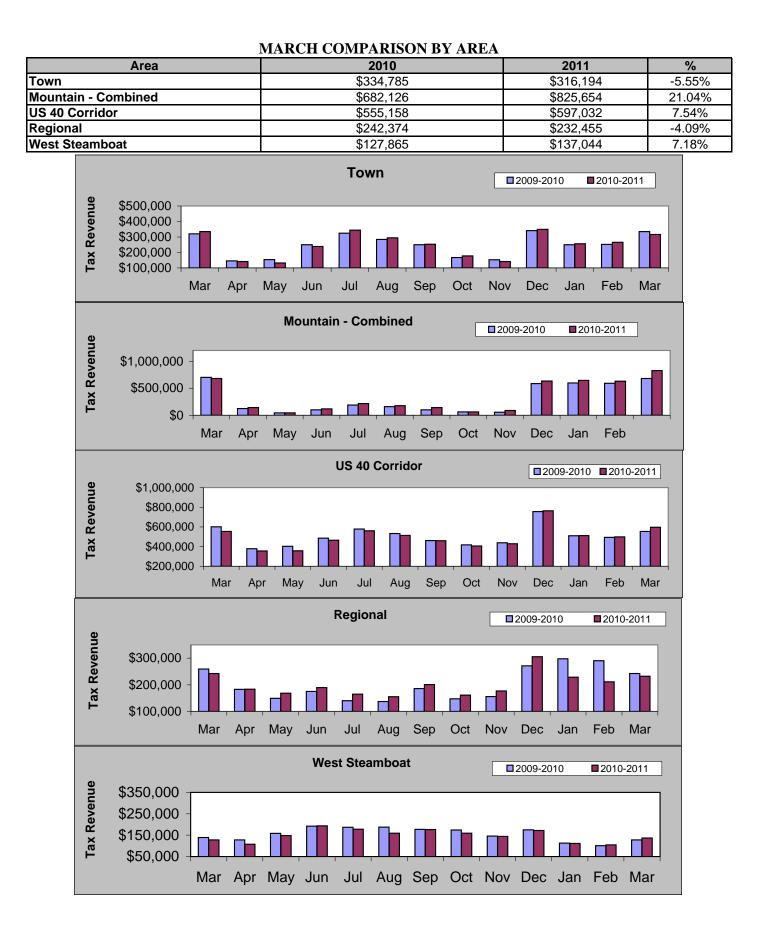






March 2010 - March 2011



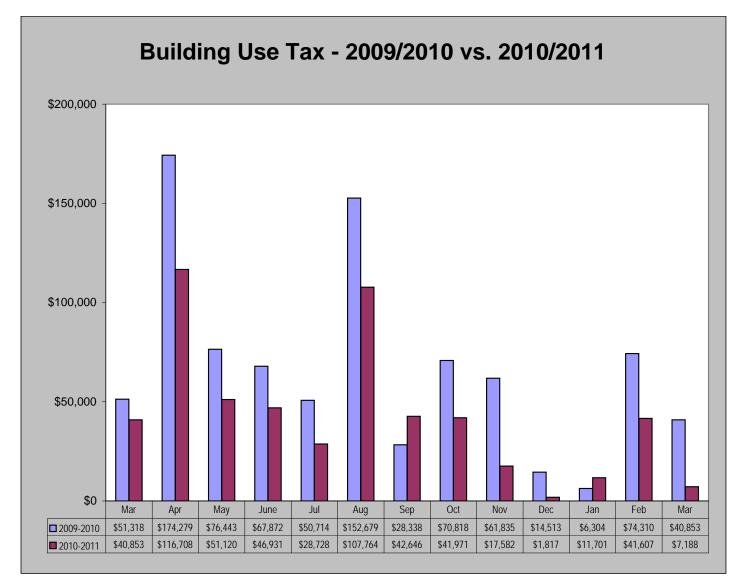


Building Use Tax

March 2011 Building Use Tax collections decreased 82.41% from March 2010. Year-to-date building use tax collections decreased 50.20%.

March 2011	March 2010	% increase/decrease
Building Use Tax	Building Use Tax	
\$7,188	\$40,853	-82.41%

Building Use Tax	Building Use Tax	% increase/decrease
2011 YTD	2010 YTD	
\$60,495	\$121,467	-50.20%

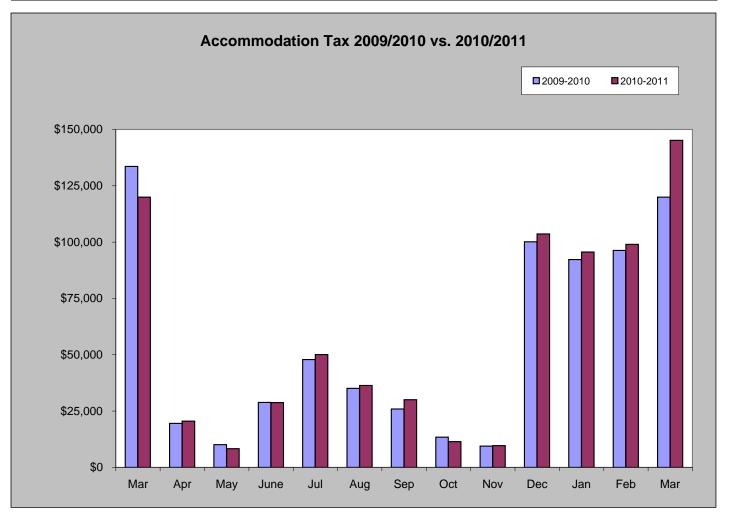


Accommodation Tax

March 2011 accommodation tax increased 21.07% from March 2010. Year-to-date accommodation tax increased 10.15%.

March 2011	March 2010	% increase/decrease
Accommodation Tax	Accommodation Tax	
\$145,195	\$119,929	21.07%

Accommodation Tax	Accommodation Tax	% increase/decrease
2011 YTD	2010 YTD	
\$339,782	\$308,460	10.15%



Historical Sales Tax Data Sales Tax Totals - 2001 to 2011

